# The ISP Column

A monthly column on things Internet

December 2010

Geoff Huston

## Flailing IPv6

Is IPv6 a robust as IPv4? What proportion of IPv6 connections "fail"? And what causes such connection failures?

These questions were raised in a discussion at RIPE 61 in November 2010. The general conclusion appeared to be that using auto-tunnelling techniques to patch up an IPv6 connection was generally thought to be worse than just allowing the connection to be made using IPv4. It has been observed that various forms of mis-configuration and local traffic filters create asymmetric conditions for some client systems. These clients attempt to connect to a dual stack site using IPv6 but time out while waiting for any form of response. It is generally believed that this connection "failure" state is sufficiently prevalent with IPv6 auto-tunnelling that it constitutes sufficient grounds to warn against using 6to4 at all!

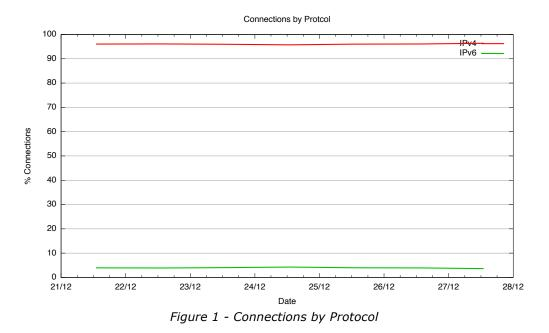
So how bad is it?

Emile Aben has investigated this in an article posted on RIPE Labs at the start of this month (http://labs.ripe.net/Members/emileaben/6to4-how-bad-is-it-really), and he has noted a "6to4 failure rate" of some 15% of all 6to4 connections. This seems to be an extremely high failure rate, and in this article I'll be reporting on some results gathered on the measurement systems operated at the potaroo.net web server.

The methodology used here is to search for a particular form of asymmetric failure, where the remote site is capable of getting an IP packet to the measurement server site, but the return packet appears not to reach the remote site. What the measurement site sees in the case of this particular form of asymmetric failure is the initial TCP connection packet (a "SYN" packet) is seen at the measurement server, but when the server sends a SYN/ACK packet in response, the next packet, an ACK packet, is not observed (a longer description of the experimental approach is included at the end of this article).

#### **Observations**

In terms of the profile of connections measured in this experiment, on average over the last 7 days in December 2010 this site's web server is contacted by an average of some 22,000 unique source addresses per day. Some 96% of the source addresses are IPv4 addresses, and 4% are IPv6.



Of the V6 connections, only some 18% of the V6 connections are non-tunnelled. 78% of the connections, or some 600 unique sources out of an average of 875 IPv6 connections per day, use 6to4. only 4% of the connections, or an average of 40 unique sources, used Teredo.

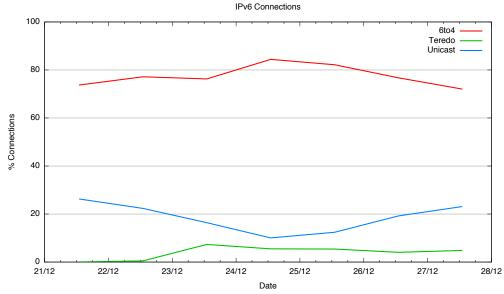
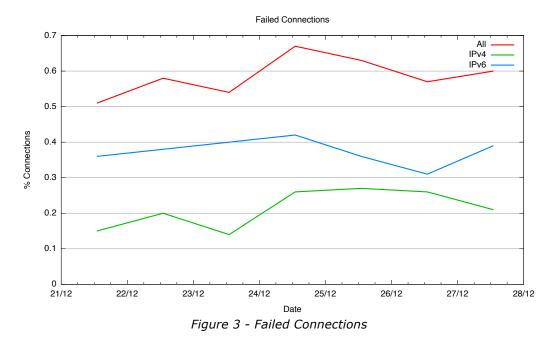


Figure 2 - IPv6 Connections by Access Type

The connection failure rate for all connections is an average of 0.6% of all connection attempts. In terms of counts, the failure rate is an average of 126 connection attempts out of an average total of some 22,000 unique connection attempts per day. The level of failed IPv6 connection attempts, an average of 82 connection failures per day, is approximately double that of the number of failed IPv4 connection attempts, which number an average of 45 connection failures per day.



The significant level of disparity between IPv4 and IPv6 is quite evident when looking at the relative failure rate of the two protocols. Some 0.2% of the IPv4 connection attempts fail, whereas some 9.5% of the IPv6 connection attempts fail.

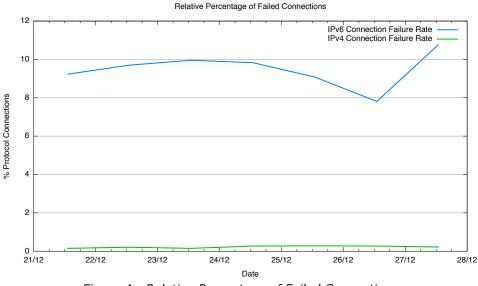
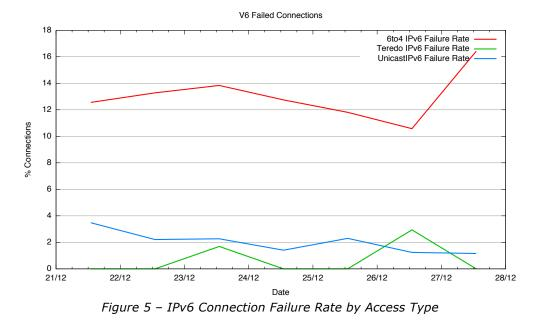


Figure 4 - Relative Percentage of Failed Connections

Within the set of IPv6 connections, the connection failure rate can be further delineated between the various access types. Connections using 6to4 have a failure rate of some 13% on average. Teredo failure rates, on the other hand, are far lower at between 1 to 2%. The non-auto-tunnelled IPv6 connections have a failure rate of 2%, which is 10 times the equivalent IPv4 average failure rate of 0.2%



# **Failure and Recovery**

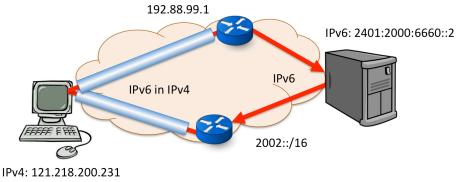
Both 6to4 and Teredo have the local host's IPv4 addresses embedded within their IPv6 addresses. This allows a further question to be posed: What proportion of "failed" connection attempts using 6to4 and Teredo manage to successfully connect to this measurement server using IPv4?

Some 75% of all failed 6to4 connection attempts also log a successful IPv4 connection using the IPv4 address that was embedded in the 6to4 IPv6 address. In other words, three quarters of the 6to4 connection failures are salvaged in a dual stack environment, using a fallback to IPv4 and making a successful IPv4 connection.

In the case of Teredo the "salvage rate" is higher, with some 93% of all failed Teredo connections matching a successful IPv4 connection with the external address of the IPv4 NAT that was embedded in the Teredo address.

## What is 6to4 "Failure"?

The 6to4 protocol is an auto-tunnel protocol that uses IPv6-in-IPv4 encapsulation to connect 'islands' of IPv6 to the IPv6 Internet. The encapsulation is a standard form of protocol 41 encapsulation (RFC 2473), where a single 20 octet IPv4 packet header is prepended onto the IPv6 packet. 6to4 relies on 2 relays: one on the 'outbound' path, where a 6to4 gateway takes incoming 6to4 packets (IPv4 packets with an IPv6 payload), strips off the IPv4 header and forwards the IPv6 packet, and one on the 'return' path, which takes incoming IPv6 packets, and adds an IPv4 wrapper, generating the IPv4 destination address from the 6to4 IPv6 address (Figure 6).



IPv6: 2002:79da:c8e7:1::1

Figure 6 – 6to4 Connection Path

6to4 introduces asymmetry in the packet path. The outbound IPv4 packet is sent to the anycast address 192.88.99.1, while the return packet is first routed to a IPv6 gateway that is advertising a route for 2002::/16.

A 6to4 round trip can get to be pretty impressive. When writing this article I found the following route from my location in Australia to the potaroo.net server, also located in Australia:
<pre>\$ traceroute6 www.potaroo.net traceroute6 to www.potaroo.net (2401:2000:6660::2) from 2002:79da:c8e7:1::1, 64 hops max, 12 byte packets 1 ***</pre>
The first hop is a tunnel, so the interior hops are not directly visible in 6to4, but we can see them in IPv4:
\$ traceroute 192.88.99.1 traceroute to 192.88.99.1 (192.88.99.1), 64 hops max, 52 byte packets 1 172.18.112.229 (172.18.112.229) 1233.138 ms 859.348 ms 489.917 ms 2 172.18.71.18 (172.18.71.18) 930.313 ms 379.502 ms * 3 172.18.242.9 (172.18.242.9) 400.280 ms 109.845 ms 100.067 ms 4 bundle-ether10.fli8.adelaide.telstra.net (120.151.110.25) 169.501 ms 89.683 ms 309.978 ms 5 bundle-ether1.fli-core1.adelaide.telstra.net (203.50.11.9) 229.865 ms 229.200 ms 99.634 ms 6 pos0-4-1-0.win-core1.melbourne.telstra.net (203.50.6.185) 299.045 ms 119.659 ms 520.142 ms 7 bundle-pos3.ken-core4.sydney.telstra.net (203.50.6.185) 299.045 ms 340.140 ms 569.248 ms 8 bundle-ether1.pad-gw2.sydney.telstra.net (203.50.6.29) 339.905 ms 320.014 ms 380.272 ms 9 203.50.13.94 (203.50.13.94) 239.504 ms 319.555 ms 199.950 ms 10 i-9-0.sydp-core01.bi.reach.com (202.84.221.89) 319.871 ms 699.752 ms 282.027 ms 11 i-0-0-1-0.1wit-core01.bx.reach.com (202.84.143.30) 277.761 ms 309.459 ms 259.767 ms 12 i-13-2-1.sjc-core01.bi.reach.com (202.84.141.34) 289.505 ms 310.070 ms 899.668 ms 13 i-3-2.eig-core01.bi.reach.com (202.84.141.141) 349.992 ms 349.962 ms 350.341 ms
(Yes, that's across the Pacific Ocean, and continental US, ignoring all forms of 6to4 relays there and heading onward across the Atlantic!)
14 i-2-0.ultt-core01.bx.reach.com (202.84.144.82) 469.648 ms 589.352 ms 610.068 ms 15 *** 16 *** 17 *** 18 ***
(We've finally made it to SWITCH in Switzerland, and now we need to to head through a forest of routers to get to their public 6to4 relay service.)
19 swic-00-ser0.ce.ip-plus.net (164.128.20.46) 847.290 ms 829.416 ms 460.194 ms

20 swiel2-10ge-1-3.switch.ch (130.59.37.66) 460.068 ms 599.639 ms 450.464 ms 21 swils2-10ge-1-2.switch.ch (130.59.36.69) 429.526 ms 1159.521 ms 450.712 ms 22 swibe1-10ge-1-1.switch.ch (130.59.37.130) 439.340 ms 439.774 ms 440.156 ms 23 swibe2-v300.switch.ch (130.59.36.198) 459.720 ms 439.574 ms 439.804 ms 24 25 swifr2-g2-3.switch.ch (130.59.36.105) 667.153 ms 769.497 ms 759.936 ms Now that the packet is through this Swiss gateway we can resume the 6to4 traceroute \$ traceroute6 www.potaroo.net traceroute6 to www.potaroo.net (2401:2000:6660::2) from 2002:79da:c8e7:1::1, 64 hops max, 12 byte packets 1 \*\*\* 2 swibe2-g2-5.switch.ch 815.134 ms 999.826 ms 919.917 ms (That's the 6to4 relay operated by SWITCH in Switzerland) 3 swiba2-10ge-1-2.switch.ch 839.899 ms 859.922 ms 899.888 ms 4 swiez2-10ge-5-4.switch.ch 890.054 ms 879.706 ms 1140.280 ms 5 swiix2-10ge-3-1.switch.ch 1194.231 ms 409.655 ms 411.672 ms (The path now traverses Zurich, Paris, Amsterdam, London, New York, Los Angeles and Sydney) 6 10gigabitethernet1-4.core1.zrh1.he.net 398.613 ms 399.806 ms 399.857 ms 7 10gigabitethernet3-2.core1.fra1.he.net 400.190 ms 399.710 ms 420.094 ms 8 10gigabitethernet1-4.core1.ams1.he.net 399.710 ms 399.772 ms 409.958 ms 9 10gigabitethernet1-4.core1.lon1.he.net 409.962 ms 419.895 ms 399.748 ms 10 10gigabitethernet2-3.core1.nyc4.he.net 420.002 ms 399.764 ms 400.021 ms 11 10gigabitethernet5-3.core1.lax1.he.net 400.087 ms 399.705 ms 400.096 ms 12 10gigabitethernet1-3.core1.lax2.he.net 399.905 ms 399.893 ms 399.908 ms 13 ge-1-3-2-140.bdr01.sjc01.nsw.vocus.net.au 779.955 ms 769.599 ms 770.020 ms 14 ge-0-2-2.cor02.syd03.nsw.vocus.net.au 770.146 ms 769.700 ms 770.154 ms 15 ge-0-0.bdr01.bne02.qld.vocus.net.au 799.783 ms 779.797 ms 810.187 ms 16 2402:7800:10:1::12 789.789 ms 789.740 ms 810.140 ms 17 ge-0-0-3.bdr01.bne01.qld.vocus.net.au 789.776 ms 789.573 ms 790.090 ms 18 2402:7800:10:1::9 789.883 ms 789.747 ms 789.802 ms 19 apnic.ipv6.brisbane.pipenetworks.com 779.966 ms 780.121 ms 779.596 ms 20 2001:dc0:e002:4608::1 780.204 ms 789.724 ms 779.968 ms 21 www.potaroo.net 789.915 ms 778.933 ms 779.962 ms What about the return path? \$ traceroute6 2002:79da:c8e7:1::1 traceroute6 to 2002:79da:c8e7:1::1 (2002:79da:c8e7:1::1) from 2401:2000:6660::2, 64 hops max, 12 byte packets 1 2401:2000:6660::254 0.477 ms 0.367 ms 0.360 ms 2 2001:dc0:e002:4608::2 0.611 ms 0.539 ms 0.482 ms 3 aarnet.ipv6.brisbane.pipenetworks.com 0.989 ms 0.898 ms 0.990 ms (This packet now enters the IPv4 network, in Brisbane, Australia. The massive elapsed time for the next IPv4 hop, a further 400 ms of delay is enough time to traverse the Pacific Ocean – twice! However, a less prosaic but probably more accurate reason is that the last hop is a 3G mobile broadband connection and while the clamed bandwidth of these 3G networks may be high, the latency and jitter in the radio network are both pretty shocking!) 4 2002:79da:c8e7:1::1 407.762 ms 399.680 ms 390.015 ms

The particular mode of failure being observed here in these connection failures is not failure on the outbound path. The initial SYN packet has been passed to the measurement host, so we can be reassured that in these cases the outbound path is functioning. The mode of failure seen here is most likely to be a failure in the return path. (However, is does lead to the observation that there is a second class of 6to4 failure that is not directly measureable using this measurement technique, that of path failure of the outbound path.)

This return path failure that we can observe can be further distinguished into either a failure of the 'return' 6to4 relay, or a path failure closer to the original 6to4 host. In an effort to eliminate the possibility of failure in the return relay, a 6to4 relay has been placed within the measurement system, so that all packets being sent to destinations in 2002::/16 are encapsulated in IPv4 before being forwarded, and are sent via IPv4 from the server directly to the 6to4 host. Presumably, if the 6to4 host's IPv4 address is reachable, then the 6to4 tunnelled packet is also reachable, and we should not see failures in the return path to the 6to4 host.

However, this is not the case. In this experiment an average of some 80 6to4 connections 'failed' in each 24 hour period even with the return path 6to4 relay co-located in the measurement server.

The measurement system is a dual stack system, and the 6to4 hosts are also dual stack hosts, so it is an option for the host to fallback to use IPv4. Because the host's IPv4 address is embedded into the 6to4 IPv6 address its possible to also measure the extent to which we observe 6to4 hosts performing fallback to IPv4. The number of successful 'fallback' connections, using IPv4 numbered an average of 57 connections per day. That implies that some 75% of the 'failed' 6to4 connections successfully managed to fallback to IPv4 and complete a connection, showing that the return IPv4 path was a viable path. So if the return path 6to4 relay is located on the measurement system, why can the server not reach the 6to4 host with IPv6-in-IPv4 packets, yet can each the same host with TCP-in-IPv4 packets?.

Firstly, lets look at the other 25 of the failed 6to4 connections where there is no observed fallback to IPv4. Further investigation shows that the 25% failure rate where there is no observed fallback to IPv4 appears to be a result of using 6to4 from a private environment, where the IPv4 address is not reachable either. The most likely explanation is when IPv4 public address space is used behind a NAT, and a host within this private network configures itself with IPv6 using 6to4. Because all external communication is via some form of NAT, the attempt to direct a return packet to the host's IPv4 address will fail at the NAT. The host itself may not be directly aware of the problem, as, in this case, the fallback to an IPv4 path will use the NAT and complete the connection. Because in this case the connection is made using a different IPv4 address from that used in the 6to4 connection attempt, it is not possible to correlate the connection attempts in each protocol.

What about that other 75% of failures, where the IPv4 address is reachable? Why is the 6to4 connection failing? Here the most likely explanation lies in the use of filters and firewalls close to the 6to4 end host. The IPv4 composition of these 6to4 packets uses protocol number 41, encapsulated IPv6 in IPv4 (RFC 2473), as distinct from the TCP or UDP transport protocols. A common firewall configuration is to block all "unknown" IP protocols, which can include protocol 41. This form of inbound packet filtering would result in the asymmetric condition of being able to send outbound packets, but unable to receive any inbound packets.

What is happening in these clients systems that fail in their attempt to use 6to4 and then have to fallback to Ipv4? The most obvious result is that they experience slow response. It is not unusual to see a 20 second "hold" time in the packet capture between the initial connection attempt and the successful fallback to IPv4.

This is a typical example of a failover as seen at the measurement server:

00:00:00.00 IP6 2002:c000:201::c000:201.49645 > 2401:2000:6660::2.80: S 00:00:03.00 IP6 2002:c000:201::c000:201.49645 > 2401:2000:6660::2.80: S 00:00:06.00 IP6 2002:c000:201::c000:201.49645 > 2401:2000:6660::2.80: S 00:00:12.01 IP 192.0.2.1.52211 > 203.133.248.2.80: S The elapsed time from the initial IPv6 connection attempt to the point of fallback to IPv4 is some 19 seconds in this case.

This is obviously not the best of outcomes. It would be good if everyone would review their filter settings and if they are using 6to4 they should verify that their local filters and firewalls permit incoming IPv4 packets using protocol 41. But that's just wishful thinking!

## Conclusion

The very high failure rate of 6to4 that we observe in today's dual stack Internet, of some 9.5% of all IPv6 connection attempts and 13% of all 6to4 connection attempts, is certainly a serious concern when contemplating how to transition much of today's Internet infrastructure to IPv6. However, for as long as we can continue to operate in dual stack mode and use IPv4 as a backup, then the vast majority of these failed connection attempts in IPv6 are resolved in IPv4, and the underlying dual stack failure rate is far lower. A related experiment conducted by Tore Andersen points to an underlying failure rate where the end host cannot reach the dual stack server and fallback to IPv4 either fails or does not happen, at around 0.1% (http://fud.no/ipv6/).

The best advice to offer here is that the most useful way to use auto-tunnelling techniques, including 6to4 and Teredo is to put it as a last resort and only use it when all other connection attempts, including IPv4, have failed. That's the default configuration used by the more recent versions of Windows (Vista and 7) and the most recent version of the MAC OS X operating system (10.6.5). Ideally, IPv4 hosts should prefer to use IPv4 to connect to dual stack servers, and should only fall back to try auto-tunnelling approaches when the remote site is an IPv6-only site.

#### Measurement Methodology

The objective was to measure the success rate of all incoming connections to the web server instance running on TCP port 80 at www.potaroo.net. A packet capture was performed on the server, capturing the first 200 octets of all incoming packets directed to the local port 80, in both IPv4 and IPv6, using the tcpdump (www.tcpdump.org) utility:

tcpdump -i emO -s 100 -w syndump.pcap dst port 80

A successful connection will show up in the generated packet logs as:

1. Incoming TCP SYN to initiate the connection, and the following packet will be recorded:

04:15:51.680889 IP 192.0.2.1.50378 > 203.133.248.2.80: S

- 2. The local host will respond with a SYN ACK TCP packet
- 3. The remote host will ACK this packet, and the following packet will be recorded:

04:15:51.873278 IP 192.0.2.1.50378 > 203.133.248.2.80: . ack

Note that the source port addres of this second packet, 50378 in this case, matches that of the initial SYN packet, indicating that this second packet is part of the same TCP session.

The session will then continue with the data transfer.

If the connection fails the local host will not see the ACK after the initial SYN.

The measurement approach looks at all connections (incoming packets with the TCP SYN flag set) and looks for subsequent TCP ack packets that use the same remote IP address and TCP port address set.

If a subsequent TCP ack packet from the remote end is found then connection is considered to be successful. If there is no further packets following the initial SYN attempts, then connection is considered to have failed.

The potential skew effects of repeated transmissions of the initial SYN, subsequent connections and similar are addressed by collecting connection statistics per unique remote source address per 24 hour period.

The limitation of this approach is that it can only detect connection failures on the return path from the server back to the host. Connection failures on the forward path, from the host to the server are not detectable in this manner.

## Disclaimer

The above views do not necessarily represent the views or positions of the Asia Pacific Network Information Centre.

#### Author

*Geoff Huston* B.Sc., M.Sc., is the Chief Scientist at APNIC, the Regional Internet Registry serving the Asia Pacific region. He has been closely involved with the development of the Internet for many years, particularly within Australia, where he was responsible for the initial build of the Internet within the Australian academic and research sector. He is author of a number of Internet-related books, and was a member of the Internet Architecture Board from 1999 until 2005, and served on the Board of Trustees of the Internet Society from 1992 until 2001.

www.potaroo.net