Internet Engineering Task Force (IETF)

Request for Comments: 8430 Category: Informational

ISSN: 2070-1721

N. Bahadur, Ed. Uber S. Kini, Ed.

> J. Medved Cisco September 2018

RIB Information Model

Abstract

Routing and routing functions in enterprise and carrier networks are typically performed by network devices (routers and switches) using a Routing Information Base (RIB). Protocols and configurations push data into the RIB, and the RIB manager installs state into the hardware for packet forwarding. This document specifies an information model for the RIB to enable defining a standardized data model. The IETF's I2RS WG used this document to design the I2RS RIB data model. This document is being published to record the higher-level information model decisions for RIBs so that other developers of RIBs may benefit from the design concepts.

Status of This Memo

This document is not an Internet Standards Track specification; it is published for informational purposes.

This document is a product of the Internet Engineering Task Force (IETF). It represents the consensus of the IETF community. It has received public review and has been approved for publication by the Internet Engineering Steering Group (IESG). Not all documents approved by the IESG are candidates for any level of Internet Standard; see Section 2 of RFC 7841.

Information about the current status of this document, any errata, and how to provide feedback on it may be obtained at https://www.rfc-editor.org/info/rfc8430.

Copyright Notice

Copyright (c) 2018 IETF Trust and the persons identified as the document authors. All rights reserved.

This document is subject to BCP 78 and the IETF Trust's Legal Provisions Relating to IETF Documents (https://trustee.ietf.org/license-info) in effect on the date of publication of this document. Please review these documents carefully, as they describe your rights and restrictions with respect to this document. Code Components extracted from this document must include Simplified BSD License text as described in Section 4.e of the Trust Legal Provisions and are provided without warranty as described in the Simplified BSD License.

Table of Contents

1 - 1 1 1	
1. 1	4
	б
2. RIB Data	6
2.1. RIB Definition	7
2.2. Routing Instance	7
2.3. Route	8
2.4. Nexthop	0
	.2
	4
	.5
3. Reading from the RIB	6
	.6
	.7
	.7
	20
	20
	20
	20
	21
<u>-</u>	1
	1
	22
	22
	23
	24
	25
	25
	25
	25
9. Security Considerations	25
	6
11. References	6
11.1. Normative References	6
11.2. Informative References	27
Acknowledgements	8
Authors' Addresses	8

1. Introduction

Routing and routing functions in enterprise and carrier networks are traditionally performed in network devices. Customarily, routers run routing protocols, and the routing protocols (along with static configuration information) populate the Routing Information Base (RIB) of the router. The RIB is managed by the RIB manager, and the RIB manager provides a northbound interface to its clients (i.e., the routing protocols) to insert routes into the RIB. The RIB manager consults the RIB and decides how to program the Forwarding Information Base (FIB) of the hardware by interfacing with the FIB manager. The relationship between these entities is shown in Figure 1.

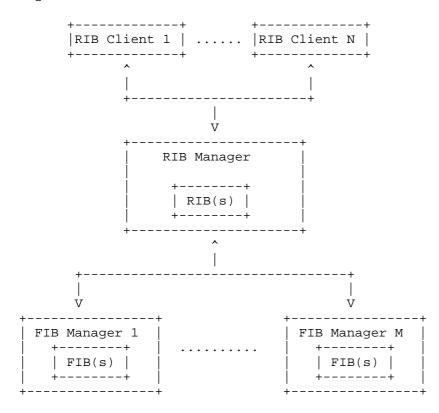


Figure 1: RIB Manager, RIB Clients, and FIB Managers

Routing protocols are inherently distributed in nature, and each router makes an independent decision based on the routing data received from its peers. With the advent of newer deployment paradigms and the need for specialized applications, there is an emerging need to guide the router's routing function [RFC7920]. The

traditional network-device RIB population that is protocol based suffices for most use cases where distributed network control is used. However, there are use cases that the network operators currently address by configuring static routes, policies, and RIB import/export rules on the routers. There is also a growing list of use cases in which a network operator might want to program the RIB based on data unrelated to just routing (within that network's domain). Programming the RIB could be based on other information (such as routing data in the adjacent domain or the load on storage and compute) in the given domain. Or, it could simply be a programmatic way of creating on-demand dynamic overlays (e.g., GRE tunnels) between compute hosts (without requiring the hosts to run traditional routing protocols). If there was a standardized, publicly documented programmatic interface to a RIB, it would enable further networking applications that address a variety of use cases [RFC7920].

A programmatic interface to the RIB involves two types of operations: reading from the RIB and writing (adding/modifying/deleting) to the RIB.

In order to understand what is in a router's RIB, methods like perprotocol SNMP MIBs and screen scraping are used. These methods are not scalable since they are client pull mechanisms and not proactive push (from the router) mechanisms. Screen scraping is error prone (since the output format can change) and is vendor dependent. Building a RIB from per-protocol MIBs is error prone since the MIB data represents protocol data and not the exact information that went into the RIB. Thus, just getting read-only RIB information from a router is a hard task.

Adding content to the RIB from a RIB client can be done today using static configuration mechanisms provided by router vendors. However, the mix of what can be modified in the RIB varies from vendor to vendor, and the method of configuring it is also vendor dependent. This makes it hard for a RIB client to program a multi-vendor network in a consistent and vendor-independent way.

The purpose of this document is to specify an information model for the RIB. Using the information model, one can build a detailed data model for the RIB. That data model could then be used by a RIB client to program a network device. One data model that has been based on this document is the I2RS RIB data model [RFC8431].

The rest of this document is organized as follows. Section 2 goes into the details of what constitutes and can be programmed in a RIB. Guidelines for reading and writing the RIB are provided in Sections 3 and 4, respectively. Section 5 provides a high-level view of the

events and notifications going from a network device to a RIB client to update the RIB client on asynchronous events. The RIB grammar is specified in Section 6. Examples of using the RIB grammar are shown in Section 7. Section 8 covers considerations for performing RIB

1.1. Conventions Used in This Document

operations at scale.

The key words "MUST", "MUST NOT", "REQUIRED", "SHALL", "SHALL NOT", "SHOULD", "SHOULD NOT", "RECOMMENDED", "NOT RECOMMENDED", "MAY", and "OPTIONAL" in this document are to be interpreted as described in BCP 14 [RFC2119] [RFC8174] when, and only when, they appear in all capitals, as shown here.

2. RIB Data

RFC 8430

This section describes the details of a RIB. It makes forward references to objects in the RIB grammar (see Section 6). A high-level description of the RIB contents is as shown in Figure 2. Please note that for ease of representation in ASCII art, this drawing shows a single routing instance, a single RIB, and a single route. Subsections of this section describe the logical data nodes that should be contained within a RIB. Sections 3 and 4 describe the high-level read and write operations.

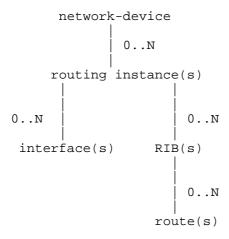


Figure 2: RIB Information Model

2.1. RIB Definition

A RIB, in the context of the RIB information model, is an entity that contains routes. It is identified by its name and is contained within a routing instance (see Section 2.2). A network device MAY contain routing instances, and each routing instance MAY contain RIBs. The name MUST be unique within a routing instance. All routes in a given RIB MUST be of the same address family (e.g., IPv4). Each RIB MUST belong to a routing instance.

A routing instance may contain two or more RIBs of the same address family (e.g., IPv6). A typical case where this can be used is for multi-topology routing [RFC4915] [RFC5120].

Each RIB MAY be associated with an ENABLE_IP_RPF_CHECK attribute that enables Reverse Path Forwarding (RPF) checks on all IP routes in that RIB. The RPF check is used to prevent spoofing and limit malicious traffic. For IP packets, the IP source address is looked up and the RPF interface(s) associated with the route for that IP source address is found. If the incoming IP packet's interface matches one of the RPF interfaces, then the IP packet is forwarded based on its IP destination address; otherwise, the IP packet is discarded.

2.2. Routing Instance

A routing instance, in the context of the RIB information model, is a collection of RIBs, interfaces, and routing parameters. A routing instance creates a logical slice of the router. It allows different logical slices across a set of routers to communicate with each other. Layer 3 VPNs, Layer 2 VPNs (L2VPNs), and Virtual Private LAN Service (VPLS) can be modeled as routing instances. Note that modeling an L2VPN using a routing instance only models the Layer 3 (RIB) aspect and does not model any Layer 2 information (like ARP) that might be associated with the L2VPN.

The set of interfaces indicates which interfaces are associated with this routing instance. The RIBs specify how incoming traffic is to be forwarded, and the routing parameters control the information in the RIBs. The intersection set of interfaces of two routing instances MUST be the null set. In other words, an interface MUST NOT be present in two routing instances. Thus, a routing instance describes the routing information and parameters across a set of interfaces.

A routing instance MUST contain the following mandatory fields:

o INSTANCE_NAME: A routing instance is identified by its name, INSTANCE_NAME. This MUST be unique across all routing instances in a given network device.

RIB Information Model

o rib-list: This is the list of RIBs associated with this routing instance. Each routing instance can have multiple RIBs to represent routes of different types. For example, one would put IPv4 routes in one RIB and MPLS routes in another RIB. The list of RIBs can be an empty list.

A routing instance MAY contain the following fields:

- o interface-list: This represents the list of interfaces associated with this routing instance. The interface list helps constrain the boundaries of packet forwarding. Packets coming in on these interfaces are directly associated with the given routing instance. The interface list contains a list of identifiers, with each identifier uniquely identifying an interface.
- o ROUTER_ID: This field identifies the network device in control plane interactions with other network devices. This field is to be used if one wants to virtualize a physical router into multiple virtual routers. Each virtual router MUST have a unique ROUTER_ID. A ROUTER_ID MUST be unique across all network devices in a given domain.

A routing instance may be created purely for the purposes of packet processing and may not have any interfaces associated with it. For example, an incoming packet in routing instance A might have a nexthop of routing instance B, and after packet processing in B, the nexthop might be routing instance C. Thus, routing instance B is not associated with any interface. And, given that this routing instance does not do any control-plane interaction with other network devices, a ROUTER_ID is also not needed.

2.3. Route

A route is essentially a match condition and an action following the match. The match condition specifies the kind of route (IPv4, MPLS, etc.) and the set of fields to match on. Figure 3 represents the overall contents of a route. Please note that for ease of depiction in ASCII art, only a single instance of the route-attribute, match flags, and nexthop is depicted.

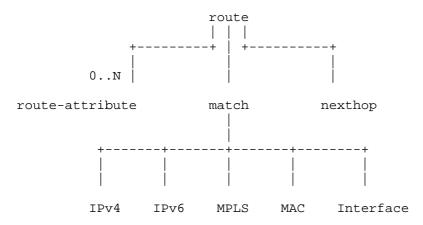


Figure 3: Route Model

This document specifies the following match types:

- o IPv4: Match on destination and/or source IP address in the IPv4 header
- o IPv6: Match on destination and/or source IP address in the IPv6 header
- o MPLS: Match on an MPLS label at the top of the MPLS label stack
- o MAC: Match on Media Access Control (MAC) destination addresses in the Ethernet header
- o Interface: Match on the incoming interface of the packet

A route MAY be matched on one or more of these match types by policy as either an "AND" (to restrict the number of routes) or an "OR" (to combine two filters).

Each route MUST have the following mandatory route-attributes associated with it:

o ROUTE_PREFERENCE: This is a numerical value that allows for comparing routes from different protocols. Static configuration is also considered a protocol for the purpose of this field. It is also known as "administrative distance". The lower the value, the higher the preference. For example, there can be an OSPF route for 192.0.2.1/32 (or IPv6 2001:DB8::1/128) with a preference of 5. If a controller programs a route for 192.0.2.1/32 (or IPv6 2001:DB8::1/128) with a preference of 2, then the controller's route will be preferred by the RIB manager. Preference should be

used to dictate behavior. For more examples of preference, see Section 7.1.

RIB Information Model

Each route can have one or more optional route-attributes associated with it.

o route-vendor-attributes: Vendors can specify vendor-specific attributes using this. The details of this attribute are outside the scope of this document.

Each route has a nexthop associated with it. Nexthops are described in Section 2.4.

Additional features to match multicast packets were considered (e.g., TTL of the packet to limit the range of a multicast group), but these were not added to this information model. Future RIB information models should investigate these multicast features.

2.4. Nexthop

A nexthop represents an object resulting from a route lookup. For example, if a route lookup results in sending the packet out of a given interface, then the nexthop represents that interface.

Nexthops can be either fully resolved or unresolved. A resolved nexthop has adequate information to send the outgoing packet to the destination by forwarding it on an interface to a directly connected neighbor. For example, a nexthop to a point-to-point interface or a nexthop to an IP address on an Ethernet interface has the nexthop resolved. An unresolved nexthop is something that requires the RIB manager to determine the final resolved nexthop. For example, a nexthop could be an IP address. The RIB manager would resolve how to reach that IP address; for example, is the IP address reachable by regular IP forwarding, by an MPLS tunnel, or by both? If the RIB manager cannot resolve the nexthop, then the nexthop remains in an unresolved state and is NOT a candidate for installation in the FIB. Future RIB events can cause an unresolved nexthop to get resolved (e.g., an IP address being advertised by an IGP neighbor). Conversely, resolved nexthops can also become unresolved (e.g., in the case of a tunnel going down); hence, they would no longer be candidates to be installed in the FIB.

When at least one of a route's nexthops is resolved, then the route can be used to forward packets. Such a route is considered eligible to be installed in the FIB and is henceforth referred to as a FIB-eligible route. Conversely, when all the nexthops of a route are unresolved, that route can no longer be used to forward packets. Such a route is considered ineligible to be installed in the FIB and

Bahadur, et al.

Informational

[Page 10]

is henceforth referred to as a FIB-ineligible route. The RIB information model allows a RIB client to program routes whose nexthops may be unresolved initially. Whenever an unresolved nexthop gets resolved, the RIB manager will send a notification of the same (see Section 5).

The overall structure and usage of a nexthop is as shown in the figure below. For ease of description using ASCII art, only a single instance of any component of the nexthop is shown in Figure 4.

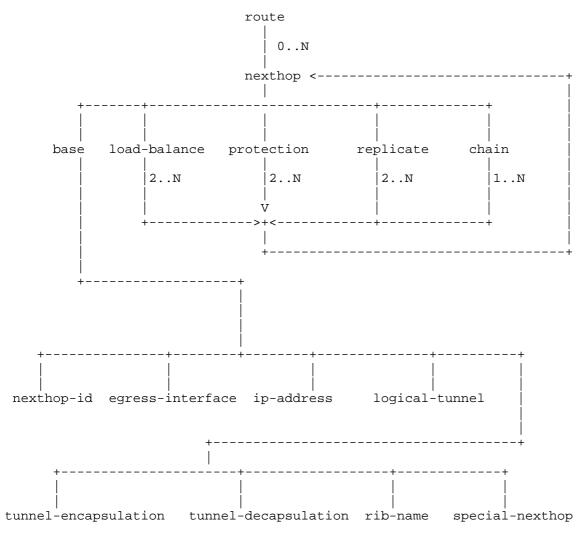


Figure 4: Nexthop Model

Bahadur, et al.

Informational

[Page 11]

This document specifies a very generic, extensible, and recursive grammar for nexthops. A nexthop can be a base nexthop or a derived nexthop. Section 2.4.1 details base nexthops, and Section 2.4.2 explains various kinds of derived nexthops. There are certain special nexthops, and those are described in Section 2.4.1.1. Lastly, Section 2.4.3 delves into nexthop indirection and its use. Examples of when and how to use tunnel nexthops and derived nexthops are shown in Section 7.2.

2.4.1. Base Nexthops

At the lowest level, a nexthop can be one of the following:

- o Identifier: This is an identifier returned by the network device representing a nexthop. This can be used as a way of reusing a nexthop when programming derived nexthops.
- o Interface nexthops: These are nexthops that are pointing to an interface. Various attributes associated with these nexthops are:
 - * Egress-interface: This represents a physical, logical, or virtual interface on the network device. Address resolution must not be required on this interface. This interface may belong to any routing instance.
 - * IP address: A route lookup on this IP address is done to determine the egress-interface. Address resolution may be required depending on the interface.
 - + An optional rib-name can also be specified to indicate the RIB in which the IP address is to be looked up. One can use the rib-name field to direct the packet from one domain into another domain. By default the RIB will be the same as the one that route belongs to.

These attributes can be used in combination as follows:

- * Egress-interface and IP address: This can be used in cases where, e.g., the IP address is a link-local address.
- * Egress-interface and MAC address: The egress-interface must be an Ethernet interface. Address resolution is not required for this nexthop.

- o Tunnel nexthops: These are nexthops that are pointing to a tunnel. The types of tunnel nexthops are:
 - * tunnel-encapsulation: This can be an encapsulation representing an IP tunnel, MPLS tunnel, or others as defined in this document. An optional egress-interface can be chained to the tunnel-encapsulation to indicate which interface to send the packet out on. The egress-interface is useful when the network device contains Ethernet interfaces and one needs to perform address resolution for the IP packet.
 - * tunnel-decapsulation: This is to specify decapsulating a tunnel header. After decapsulation, further lookup on the packet can be done via chaining it with another nexthop. The packet can also be sent out via an egress-interface directly.
 - * logical-tunnel: This can be an MPLS Label Switched Path (LSP) or a GRE tunnel (or others as defined in this document) that is represented by a unique identifier (e.g., name).
- o rib-name: A nexthop pointing to a RIB. This indicates that the route lookup needs to continue in the specified RIB. This is a way to perform chained lookups.

Tunnel nexthops allow a RIB client to program static tunnel headers. There can be cases where the remote tunnel endpoint does not support dynamic signaling (e.g., no LDP support on a host); in those cases, the RIB client might want to program the tunnel header on both ends of the tunnel. The tunnel nexthop is kept generic with specifications provided for some commonly used tunnels. It is expected that the data model will model these tunnel types with complete accuracy.

2.4.1.1. Special Nexthops

Special nexthops are for performing specific well-defined functions (e.g., DISCARD). The purpose of each of them is explained below:

- o DISCARD: This indicates that the network device should drop the packet and increment a drop counter.
- o DISCARD_WITH_ERROR: This indicates that the network device should drop the packet, increment a drop counter, and send back an appropriate error message (like ICMP error).

o RECEIVE: This indicates that the traffic is destined for the network device, for example, protocol packets or Operations, Administration, and Maintenance (OAM) packets. All locally destined traffic SHOULD be throttled to avoid a denial-of-service attack on the router's control plane. An optional rate limiter can be specified to indicate how to throttle traffic destined for the control plane. The description of the rate limiter is outside the scope of this document.

2.4.2. Derived Nexthops

Derived nexthops can be:

- o weighted lists, which are used for load-balancing;
- o preference lists, which are used for protection using primary and backup;
- o replication lists, which are lists of nexthops to which to replicate a packet;
- o nexthop chains, which are for chaining multiple operations or attaching multiple headers; or
- o lists of lists, which are a recursive application of the above.

Nexthop chains (see Section 7.2.5 for usage) are a way to perform multiple operations on a packet by logically combining them. For example, one can chain together "decapsulate MPLS header" and "send it out a specific egress-interface". Chains can be used to specify multiple headers over a packet before a packet is forwarded. One simple example is that of MPLS over GRE, wherein the packet has an inner MPLS header followed by a GRE header followed by an IP header. The outermost IP header is decided by the network device, whereas the MPLS header or GRE header is specified by the controller. Not every network device will be able to support all kinds of nexthop chains and an arbitrary number of headers chained together. The RIB data model SHOULD provide a way to expose a nexthop chaining capability supported by a given network device.

It is expected that all network devices will have a limit on how many levels of lookup can be performed, and not all hardware will be able to support all kinds of nexthops. RIB capability negotiation becomes very important for this reason, and a RIB data model MUST specify a way for a RIB client to learn about the network device's capabilities.

2.4.2.1. Nexthop List Attributes

For nexthops that are of the form of a list(s), attributes can be associated with each member of the list to indicate the role of an individual member of the list. Two attributes are specified:

- o NEXTHOP_PREFERENCE: This is used for protection schemes. It is an integer value between 1 and 99. A lower value indicates higher preference. To download a primary/standby pair to the FIB, the nexthops that are resolved and have the two highest preferences are selected. Each NEXTHOP_PREFERENCE> should have a unique value within a <nexthop-protection</pre>> (see Section 6).
- o NEXTHOP_LB_WEIGHT: This is used for load-balancing. Each list member MUST be assigned a weight between 1 and 99. The weight determines the proportion of traffic to be sent over a nexthop used for forwarding as a ratio of the weight of this nexthop divided by the weights of all the nexthops of this route that are used for forwarding. To perform equal load-balancing, one MAY specify a weight of "0" for all the member nexthops. The value "0" is reserved for equal load-balancing and, if applied, MUST be applied to all member nexthops. Note that a weight of 0 is special because of historical reasons.

2.4.3. Nexthop Indirection

Nexthops can be identified by an identifier to create a level of indirection. The identifier is set by the RIB manager and returned to the RIB client on request.

One example of usage of indirection is a nexthop that points to another network device (e.g., a BGP peer). The returned nexthop identifier can then be used for programming routes to point to the this nexthop. Given that the RIB manager has created an indirection using the nexthop identifier, if the transport path to the network device (BGP peer) changes, that change in path will be seamless to the RIB client and all routes that point to that network device will automatically start going over the new transport path. Nexthop indirection using identifiers could be applied to not only unicast nexthops but also nexthops that contain chains and nested nexthops. See Section 2.4.2 for examples.

3. Reading from the RIB

RFC 8430

A RIB data model MUST allow a RIB client to read entries for RIBs created by that entity. The network device administrator MAY allow reading of other RIBs by a RIB client through access lists on the network device. The details of access lists are outside the scope of this document.

The data model MUST support a full read of the RIB and subsequent incremental reads of changes to the RIB. When sending data to a RIB client, the RIB manager SHOULD try to send all dependencies of an object prior to sending that object.

4. Writing to the RIB

A RIB data model MUST allow a RIB client to write entries for RIBs created by that entity. The network device administrator MAY allow writes to other RIBs by a RIB client through access lists on the network device. The details of access lists are outside the scope of this document.

When writing an object to a RIB, the RIB client SHOULD try to write all dependencies of the object prior to sending that object. The data model SHOULD support requesting identifiers for nexthops and collecting the identifiers back in the response.

Route programming in the RIB MUST result in a return code that contains the following attributes:

- o Installed: Yes/No (indicates whether the route got installed in the FIB)
- o Active: Yes/No (indicates whether a route is fully resolved and is a candidate for selection)
- o Reason: E.g., "Not authorized"

The data model MUST specify which objects can be modified. An object that can be modified is one whose contents can be changed without having to change objects that depend on it and without affecting any data forwarding. To change a non-modifiable object, one will need to create a new object and delete the old one. For example, routes that use a nexthop that is identified by a nexthop identifier should be unaffected when the contents of that nexthop changes.

5. Notifications

Asynchronous notifications are sent by the network device's RIB manager to a RIB client when some event occurs on the network device. A RIB data model MUST support sending asynchronous notifications. A brief list of suggested notifications is as below:

- o Route change notification (with a return code as specified in Section 4)
- o Nexthop resolution status (resolved/unresolved) notification

6. RIB Grammar

This section specifies the RIB information model in Routing Backus-Naur Form (rBNF) [RFC5511]. This grammar is intended to help the reader better understand Section 2 in order to derive a data model.

```
<routing-instance> ::= <INSTANCE_NAME>
                       [<interface-list>] <rib-list>
                       [ <ROUTER_ID> ]
<interface-list> ::= (<INTERFACE_IDENTIFIER> ...)
<rib-list> ::= (<rib> ...)
<rib> ::= <rib-name> <address-family>
                    [<route> ... ]
                    [ENABLE_IP_RPF_CHECK]
<address-family> ::= <IPV4_ADDRESS_FAMILY> | <IPV6_ADDRESS_FAMILY> |
                     <MPLS_ADDRESS_FAMILY> | <IEEE_MAC_ADDRESS_FAMILY>
<route> ::= <match> <nexthop>
            [<route-attributes>]
            [<route-vendor-attributes>]
<match> ::= <IPV4> <ipv4-route> | <IPV6> <ipv6-route> |
            <MPLS> <MPLS_LABEL> | <IEEE_MAC> <MAC_ADDRESS> |
            <INTERFACE> <INTERFACE_IDENTIFIER>
<route-type> ::= <IPV4> | <IPV6> | <MPLS> | <IEEE_MAC> | <INTERFACE>
```

```
<ipv4-route> ::= <ip-route-type>
                 (<destination-ipv4-address> | <source-ipv4-address> |
                  (<destination-ipv4-address> <source-ipv4-address>))
<destination-ipv4-address> ::= <ipv4-prefix>
<source-ipv4-address> ::= <ipv4-prefix>
<ipv4-prefix> ::= <IPV4_ADDRESS> <IPV4_PREFIX_LENGTH>
<ipv6-route> ::= <ip-route-type>
                 (<destination-ipv6-address> | <source-ipv6-address> |
                  (<destination-ipv6-address> <source-ipv6-address>))
<destination-ipv6-address> ::= <ipv6-prefix>
<source-ipv6-address> ::= <ipv6-prefix>
<ipv6-prefix> ::= <IPV6_ADDRESS> <IPV6_PREFIX_LENGTH>
<ip-route-type> ::= <SRC> | <DEST> | <DEST_SRC>
<route-attributes> ::= <ROUTE_PREFERENCE> [<LOCAL_ONLY>]
                       [<address-family-route-attributes>]
<address-family-route-attributes> := <ip-route-attributes> |
                                      <mpls-route-attributes> |
                                      <ethernet-route-attributes>
<ip-route-attributes> ::= <>
<mpls-route-attributes> ::= <>
<ethernet-route-attributes> ::= <>
<route-vendor-attributes> ::= <>
<nexthop> ::= <nexthop-base> |
              (<NEXTHOP_LOAD_BALANCE> <nexthop-lb>)
              (<NEXTHOP_PROTECTION> <nexthop-protection>)
              (<NEXTHOP_REPLICATE> <nexthop-replicate>) |
              <nexthop-chain>
<nexthop-base> ::= <NEXTHOP ID> |
                   <nexthop-special> |
                   <egress-interface>
                   <ipv4-address> | <ipv6-address> |
                   (<egress-interface>
                       (<ipv4-address> | <ipv6-address>)) |
                   (<egress-interface> <IEEE_MAC_ADDRESS>) |
                   <tunnel-encapsulation> | <tunnel-decapsulation> |
                   <logical-tunnel> |
                   <rib-name>
<egress-interface> ::= <INTERFACE_IDENTIFIER>
```

September 2018

```
<nexthop-special> ::= <DISCARD> | <DISCARD_WITH_ERROR> |
                      (<RECEIVE> [<COS_VALUE>])
<nexthop-lb> ::= <NEXTHOP_LB_WEIGHT> <nexthop>
                 (<NEXTHOP_LB_WEIGHT> <nexthop) ...
<nexthop-protection> = <NEXTHOP_PREFERENCE> <nexthop>
                      (<NEXTHOP_PREFERENCE> <nexthop>)...
<nexthop-replicate> ::= <nexthop> <nexthop> ...
<nexthop-chain> ::= <nexthop> ...
<logical-tunnel> ::= <tunnel-type> <TUNNEL_NAME>
<tunnel-type> ::= <IPV4> | <IPV6> | <MPLS> | <GRE> | <VxLAN> | <NVGRE>
<tunnel-encapsulation> ::= (<IPV4> <ipv4-header>)
                           (<IPV6> <ipv6-header>)
                           (<MPLS> <mpls-header>)
                           (<GRE> <gre-header>)
                           (<VXLAN> <vxlan-header>)
                           (<NVGRE> <nvgre-header>)
<ipv4-header> ::= <SOURCE_IPv4_ADDRESS> <DESTINATION_IPv4_ADDRESS>
                  <PROTOCOL> [<TTL>] [<DSCP>]
<ipv6-header> ::= <SOURCE_IPV6_ADDRESS> <DESTINATION_IPV6_ADDRESS>
                  <NEXT_HEADER> [<TRAFFIC_CLASS>]
                  [<FLOW_LABEL>] [<HOP_LIMIT>]
<mpls-header> ::= (<mpls-label-operation> ...)
<mpls-label-operation> ::= (<MPLS_PUSH> <MPLS_LABEL> [<S_BIT>]
                                        [<TOS_VALUE>] [<TTL_VALUE>])
                           (<MPLS_SWAP> <IN_LABEL> <OUT_LABEL>
                                       [ <TTL_ACTION> ] )
<gre-header> ::= <GRE_IP_DESTINATION> <GRE_PROTOCOL_TYPE> [<GRE_KEY>]
<vxlan-header> ::= (<ipv4-header> | <ipv6-header>)
                   [ <VXLAN_IDENTIFIER>]
<nvgre-header> ::= (<ipv4-header> | <ipv6-header>)
                   <VIRTUAL_SUBNET_ID>
                   [<FLOW ID>]
```

Figure 5: RIB rBNF Grammar

6.1. Nexthop Grammar Explained

A nexthop is used to specify the next network element to forward the traffic to. It is also used to specify how the traffic should be load-balanced, protected using preference, or multicast using replication. This is explicitly specified in the grammar. The nexthop has recursion built in to address complex use cases like the one defined in Section 7.2.6.

7. Using the RIB Grammar

The RIB grammar is very generic and covers a variety of features. This section provides examples on using objects in the RIB grammar and examples to program certain use cases.

7.1. Using Route Preference

Using route preference, a client can preinstall alternate paths in the network. For example, if OSPF has a route preference of 10, then another client can install a route with a route preference of 20 to the same destination. The OSPF route will get precedence and will get installed in the FIB. When the OSPF route is withdrawn, the alternate path will get installed in the FIB.

Route preference can also be used to prevent denial-of-service attacks by installing routes with the best preference, which either drops the offending traffic or routes it to some monitoring/analysis station. Since the routes are installed with the best preference, they will supersede any route installed by any other protocol.

7.2. Using Different Nexthop Types

The RIB grammar allows one to create a variety of nexthops. This section describes uses for certain types of nexthops.

7.2.1. Tunnel Nexthops

A tunnel nexthop points to a tunnel of some kind. Traffic that goes over the tunnel gets encapsulated with the tunnel-encapsulation. Tunnel nexthops are useful for abstracting out details of the network by having the traffic seamlessly route between network edges. At the end of a tunnel, the tunnel will get decapsulated. Thus, the grammar supports two kinds of operations: one for encapsulation and another for decapsulation.

7.2.2. Replication Lists

One can create a replication list for replicating traffic to multiple destinations. The destinations, in turn, could be derived nexthops in themselves (at a level supported by the network device); point to multipoint and broadcast are examples that involve replication.

A replication list (at the simplest level) can be represented as:

```
<nexthop> ::= <NEXTHOP_REPLICATE> <nexthop> [ <nexthop> ... ]
```

The above can be derived from the grammar as follows:

```
<nexthop> ::= <nexthop-replicate>
<nexthop> ::= <NEXTHOP_REPLICATE> <nexthop> <nexthop> ...
```

7.2.3. Weighted Lists

A weighted list is used to load-balance traffic among a set of nexthops. From a modeling perspective, a weighted list is very similar to a replication list, with the difference that each member nexthop MUST have a NEXTHOP_LB_WEIGHT associated with it.

A weighted list (at the simplest level) can be represented as:

The above can be derived from the grammar as follows:

7.2.4. Protection

```
A primary/backup protection can be represented as:
```

The above can be derived from the grammar as follows:

```
<nexthop> ::= <nexthop-protection>
<nexthop> ::= <NEXTHOP_PROTECTION> (<NEXTHOP_PREFERENCE> <nexthop>) ...)
<nexthop> ::= <NEXTHOP_PROTECTION> (<NEXTHOP_PREFERENCE> <nexthop>) ...)
<nexthop> ::= <NEXTHOP_PROTECTION> (<NEXTHOP_PREFERENCE> <nexthop>))
<nexthop> ::= <NEXTHOP_PROTECTION> ((<NEXTHOP_PREFERENCE> <nexthop-base> (<NEXTHOP_PREFERENCE> <nexthop-base>))
<nexthop> ::= <NEXTHOP_PROTECTION> (<1> <interface-primary> (<2> <interface-backup>))
```

Traffic can be load-balanced among multiple primary nexthops and a single backup. In such a case, the nexthop will look like:

A backup can also have another backup. In such a case, the list will look like:

7.2.5. Nexthop Chains

A nexthop chain is a way to perform multiple operations on a packet by logically combining them. For example, when a VPN packet comes on the WAN interface and has to be forwarded to the correct VPN interface, one needs to pop the VPN label before sending the packet out. Using a nexthop chain, one can chain together "pop MPLS header" and "send it out a specific egress-interface".

The above example can be derived from the grammar as follows:

```
<nexthop-chain> ::= <nexthop> <nexthop-base>
<nexthop-chain> ::= <nexthop-base> <nexthop-chain> ::= <tunnel-decapsulation> <egress-interface>
<nexthop-chain> ::= (<MPLS> <MPLS_POP>) <interface-outgoing>
```

Elements in a nexthop chain are evaluated left to right.

A nexthop chain can also be used to put one or more headers on an outgoing packet. One example is a pseudowire, which is MPLS over some transport (MPLS or GRE, for instance). Another example is Virtual extensible Local Area Network (VXLAN) over IP. A nexthop chain thus allows a RIB client to break up the programming of the nexthop into independent pieces (one per encapsulation).

A simple example of MPLS over GRE can be represented as follows:

The above can be derived from the grammar as follows:

7.2.6. Lists of Lists

Lists of lists is a derived construct. One example of usage of such a construct is to replicate traffic to multiple destinations with load-balancing. In other words, for each branch of the replication tree, there are multiple interfaces on which traffic needs to be load-balanced. So, the outer list is a replication list for multicast and the inner lists are weighted lists for load-balancing. Let's take an example of a network element that has to replicate traffic to two other network elements. Traffic to the first network element should be load-balanced equally over two interfaces: outgoing-1-1 and outgoing-1-2. Traffic to the second network element should be load-balanced over three interfaces: outgoing-2-1, outgoing-2-2, and outgoing-2-3 (in the ratio 20:20:60).

This can be derived from the grammar as follows:

```
<nexthop> ::= <nexthop-replicate>
<nexthop> ::= <NEXTHOP_REPLICATE> (<nexthop> <nexthop>...)
<nexthop> ::= <NEXTHOP_REPLICATE> (<nexthop> <nexthop>)
<nexthop> ::= <NEXTHOP_REPLICATE> ((<NEXTHOP_LOAD_BALANCE> <nexthop-lb>)
             (<NEXTHOP_LOAD_BALANCE> <nexthop-lb>))
<nexthop> ::= <NEXTHOP_REPLICATE> ((<NEXTHOP_LOAD_BALANCE>
              (<NEXTHOP_LB_WEIGHT> <nexthop>
              (<NEXTHOP_LB_WEIGHT> <nexthop>) ...))
               ((<NEXTHOP_LOAD_BALANCE>
               (<NEXTHOP_LB_WEIGHT> <nexthop>
                (<NEXTHOP_LB_WEIGHT> <nexthop>) ...))
<nexthop> ::= <NEXTHOP_REPLICATE> ((<NEXTHOP_LOAD_BALANCE>
              (<NEXTHOP_LB_WEIGHT> <nexthop>
               (<NEXTHOP_LB_WEIGHT> <nexthop>)))
                ((<NEXTHOP_LOAD_BALANCE>
                (<NEXTHOP_LB_WEIGHT> <nexthop>
                (<NEXTHOP_LB_WEIGHT> <nexthop>)
                (<NEXTHOP_LB_WEIGHT> <nexthop>)))
<nexthop> ::= <NEXTHOP_REPLICATE> ((<NEXTHOP_LOAD_BALANCE>
               (<NEXTHOP_LB_WEIGHT> <nexthop>)
               (<NEXTHOP_LB_WEIGHT> <nexthop>)))
               ((<NEXTHOP_LOAD_BALANCE>
               (<NEXTHOP_LB_WEIGHT> <nexthop>)
               (<NEXTHOP_LB_WEIGHT> <nexthop>)
               (<NEXTHOP_LB_WEIGHT> <nexthop>)))
<nexthop> ::= <NEXTHOP_REPLICATE>
               ((<NEXTHOP_LOAD_BALANCE>
                 (50 <outgoing-1-1>)
                 (50 <outgoing-1-2>)))
                ((<NEXTHOP_LOAD_BALANCE>
                  (20 <outgoing-2-1>)
                  (20 <outgoing-2-2>)
                  (60 <outgoing-2-3>)))
```

7.3. Performing Multicast

IP multicast involves matching a packet on (S,G) or (*,G), where both S (Source) and G (Group) are IP prefixes. Following the match, the packet is replicated to one or more recipients. How the recipients subscribe to the multicast group is outside the scope of this document.

In PIM-based multicast, the packets are IP forwarded on an IP multicast tree. The downstream nodes on each point in the multicast tree are one or more IP addresses. These can be represented as a replication list (see Section 7.2.2).

In MPLS-based multicast, the packets are forwarded on a Point-to-Multipoint (P2MP) LSP. The nexthop for a P2MP LSP can be represented in the nexthop grammar as a <logical-tunnel> (P2MP LSP identifier) or a replication list (see Section 7.2.2) of <tunnel-encapsulation>, with each tunnel-encapsulation representing a single MPLS downstream nexthop.

8. RIB Operations at Scale

This section discusses the scale requirements for a RIB data model. The RIB data model should be able to handle a large scale of operations to enable deployment of RIB applications in large networks.

8.1. RIB Reads

Bulking (grouping of multiple objects in a single message) MUST be supported when a network device sends RIB data to a RIB client. Similarly, the data model MUST enable a RIB client to request data in bulk from a network device.

8.2. RIB Writes

Bulking (grouping of multiple write operations in a single message) MUST be supported when a RIB client wants to write to the RIB. The response from the network device MUST include a return-code for each write operation in the bulk message.

8.3. RIB Events and Notifications

There can be cases where a single network event results in multiple events and/or notifications from the network device to a RIB client. On the other hand, due to timing of multiple things happening at the same time, a network device might have to send multiple events and/or notifications to a RIB client. The network-device-originated event/ notification message MUST support the bulking of multiple events and notifications in a single message.

9. Security Considerations

The information model specified in this document defines a schema for data models that are designed to be accessed via network management protocols such as NETCONF [RFC6241] or RESTCONF [RFC8040]. The lowest NETCONF layer is the secure transport layer, and the mandatory-to-implement secure transport is Secure Shell (SSH) [RFC6242]. The lowest RESTCONF layer is HTTPS, and the mandatory-to-implement secure transport is TLS [RFC8446].

The NETCONF access control model [RFC8341] provides the means to restrict access for particular NETCONF or RESTCONF users to a preconfigured subset of all available NETCONF or RESTCONF protocol operations and content.

The RIB information model specifies read and write operations to network devices. These network devices might be considered sensitive or vulnerable in some network environments. Write operations to these network devices without proper protection can have a negative effect on network operations. Due to this factor, it is recommended that data models also consider the following in their design:

- o Require utilization of the authentication and authorization features of the NETCONF or RESTCONF suite of protocols.
- o Augment the limits on how much data can be written or updated by a remote entity built to include enough protection for a RIB data model.
- o Expose the specific RIB data model implemented via NETCONF/RESTCONF data models.

10. IANA Considerations

This document has no IANA actions.

11. References

11.1. Normative References

- [RFC2119] Bradner, S., "Key words for use in RFCs to Indicate
 Requirement Levels", BCP 14, RFC 2119,
 DOI 10.17487/RFC2119, March 1997,
 https://www.rfc-editor.org/info/rfc2119.

- [RFC8174] Leiba, B., "Ambiguity of Uppercase vs Lowercase in RFC
 2119 Key Words", BCP 14, RFC 8174, DOI 10.17487/RFC8174,
 May 2017, https://www.rfc-editor.org/info/rfc8174.

11.2. Informative References

- [RFC5120] Przygienda, T., Shen, N., and N. Sheth, "M-ISIS: Multi
 Topology (MT) Routing in Intermediate System to
 Intermediate Systems (IS-ISs)", RFC 5120,
 DOI 10.17487/RFC5120, February 2008,
 https://www.rfc-editor.org/info/rfc5120.
- [RFC5511] Farrel, A., "Routing Backus-Naur Form (RBNF): A Syntax Used to Form Encoding Rules in Various Routing Protocol Specifications", RFC 5511, DOI 10.17487/RFC5511, April 2009, https://www.rfc-editor.org/info/rfc5511.
- [RFC7920] Atlas, A., Ed., Nadeau, T., Ed., and D. Ward, "Problem Statement for the Interface to the Routing System", RFC 7920, DOI 10.17487/RFC7920, June 2016, https://www.rfc-editor.org/info/rfc7920.
- [RFC8431] Wang, L., Chen, M., Dass, A., Ananthakrishnan, H., Kini,
 S., and N. Bahadur, "A YANG Data Model for the Routing
 Information Base (RIB)", RFC 8431, DOI 10.17487/RFC8431,
 September 2018, http://www.rfc-editor.org/info/rfc8431.

Acknowledgements

The authors would like to thank Ron Folkes, Jeffrey Zhang, the WG co-Chairs, and reviewers for their comments and suggestions on this document. The following people contributed to the design of the RIB information model as part of the I2RS Interim meeting in April 2013:

Wes George, Chris Liljenstolpe, Jeff Tantsura, Susan Hares, and Fabian Schneider.

Authors' Addresses

Nitin Bahadur (editor) Uber 900 Arastradero Rd Palo Alto, CA 94304 United States of America

Email: nitin_bahadur@yahoo.com

Sriganesh Kini (editor)

Email: sriganeshkini@gmail.com

Jan Medved Cisco

Email: jmedved@cisco.com